Squirrel Hunting Made Simple: Your Essential Guide to a Successful Hunt





Squirrel Hunting Made Simple: 21 Steps to Squirrel Hunting Success by Scott Dawson

🚖 🚖 🚖 🚖 4 out of 5	
: English	
: 4807 KB	
: Enabled	
: Supported	
g : Enabled	
: Enabled	
: 84 pages	
: Enabled	
: 47 pages	
: 4.3 ounces	

Dimensions



: Unlocking the Thrills of Squirrel Hunting

Squirrel hunting is a thrilling and rewarding experience that can provide hours of enjoyment and a delicious meal to boot. Whether you're a seasoned hunter or just starting out, our comprehensive guide will equip you with everything you need to know to bag your first squirrel.

In this guide, we'll cover the basics of squirrel hunting, from choosing the right gear to mastering effective hunting tactics. We'll explore the different species of squirrels, their habitats, and the best times to hunt them. Whether you prefer stalking, still-hunting, or tree stand hunting, we'll guide you through the most successful approaches.

Chapter 1: Gear Up for Success

Having the right gear is essential for a successful squirrel hunting expedition. Here's what you'll need:

- Rifle or Shotgun: A .22 caliber rifle is a popular choice for squirrel hunting, while a 12-gauge or 20-gauge shotgun can also be effective.
- Ammunition: Choose hollow point or soft point bullets for better accuracy and stopping power.
- Hunting Knife: A sharp knife is essential for field dressing your squirrel.
- Binoculars: Binoculars will help you spot squirrels in distant trees.

- Camouflage Clothing: Camouflage clothing will help you conceal yourself from squirrels.
- Other Essentials: Don't forget a backpack, water bottle, snacks, and a first aid kit.

Chapter 2: Know Your Quarry: Exploring Squirrel Species

There are several species of squirrels found in North America. Each species has its own unique characteristics and hunting challenges.

- Gray Squirrel: Gray squirrels are the most common type of squirrel in North America. They are known for their gray fur and bushy tails.
- Fox Squirrel: Fox squirrels are larger than gray squirrels and have a distinctive reddish-orange coat.
- Red Squirrel: Red squirrels are smaller than gray and fox squirrels and have a bright reddish-brown coat.
- Ground Squirrel: Ground squirrels live in burrows in the ground. They
 are smaller than tree squirrels and have a yellow-brown coat.

Chapter 3: Habitat and Habits: Locating Squirrels

Squirrels prefer hardwood forests with plenty of trees to provide food and shelter. They are also found in parks and suburban areas. Look for squirrels in trees with nuts, such as oak, hickory, and pecan trees.

Squirrels are active during the day, especially in the morning and evening. They spend most of their time in trees, but they will come down to the ground to feed.

Chapter 4: Hunting Tactics: Mastering the Art of Stalking

There are several effective hunting tactics for squirrels. Stalking is a popular technique that involves quietly approaching a squirrel without spooking it.

- Move Slowly and Silently: Squirrels have excellent hearing and sight, so it's important to move slowly and quietly while stalking.
- Use Natural Cover: Take advantage of natural cover, such as trees and bushes, to conceal yourself.
- Be Patient: Stalking can be a slow process. Be patient and wait for the perfect opportunity to take your shot.

Chapter 5: Still-Hunting: The Waiting Game

Still-hunting is another effective squirrel hunting tactic. This technique involves finding a spot where squirrels are likely to pass and waiting for them to come by.

- Choose a Good Location: Choose a spot where there is plenty of food and cover.
- Sit Still and Stay Quiet: Once you've chosen your spot, sit still and stay quiet. Squirrels are likely to be spooked by any movement or noise.
- Scan Your Surroundings: Keep your eyes peeled for squirrels moving through the area.

Chapter 6: Tree Stand Hunting: A View from Above

Tree stand hunting is a great way to hunt squirrels in areas with dense vegetation. Tree stands provide an elevated view, making it easier to spot squirrels.

- Choose the Right Tree: Choose a tree with a clear view of the surrounding area.
- Set Up Your Stand Safely: Follow the manufacturer's instructions for setting up your tree stand safely.
- Be Patient and Quiet: Squirrels are unlikely to come close to a tree stand if they sense any movement or noise.

Chapter 7: Field Dressing: Preparing Your Squirrel for the Table

Once you've bagged your squirrel, it's time to field dress it. Field dressing involves removing the internal organs and skinning the squirrel.


- Lay the Squirrel on Its Back: Place the squirrel on its back on a clean surface.
- Cut the Belly Open: Use a sharp knife to make a cut down the squirrel's belly from the neck to the tail.
- Remove the Internal Organs: Carefully remove the squirrel's internal organs, including the heart, lungs, liver, and intestines.
- Skin the Squirrel: Starting from the tail, use the knife to carefully skin the squirrel, pulling the skin away from the meat.

: The Rewards of Squirrel Hunting

Squirrel hunting is a rewarding and enjoyable experience that can provide a delicious meal and create lasting memories. By following the tips and

techniques outlined in this guide, you'll be well-equipped to bag your first squirrel and experience the thrill of the hunt.

So gather your gear, grab a copy of "Squirrel Hunting Made Simple," and get ready for an adventure in the great outdoors. The memories and delicious meals are waiting!




Squirrel Hunting Made Simple: 21 Steps to Squirrel

Hunting Success by Scott Dawson


🛨 🛨 🚖 🛧 🛧 4 οι	ut of 5
Language	: English
File size	: 4807 KB
Text-to-Speech	: Enabled
Screen Reader	: Supported
Enhanced typesetting	g: Enabled
Word Wise	: Enabled
Print length	: 84 pages
Lending	: Enabled
Paperback	: 47 pages
Item Weight	: 4.3 ounces
Dimensions	: 6 x 0.11 x 9 inches

DOWNLOAD E-BOOK



Mastering Project Management: The Ultimate Guide to Success with Deepak Pandey's Project Manager Pocket Guide

In today's competitive business landscape, effective project management has become an indispensable skill for organizations striving for success. With the...



Let's Build Sue Fliess: Unleash the Polychrome Master Within

Chapter 1: The Art of Polychrome Sculpting In this introductory chapter, we delve into the captivating history of polychrome sculpture,...